



THE NETHERLANDS (NEDERLAND)





COMMUNICATION

Concerning (1):

- approval granted
- approval extended
- Approval refused
- approval withdrawn
- production definitely discontinued

of a type of: lateral protection device (LPD) pursuant to Part II of Regulation number 73.01

Approval number: E4-73R-01 0078 Extension number: 00

Trade name or mark of LPD 1. : ALMET

RDW

2. Type of LPD : FL25210

3. Name and address of manufacturer : ALMET Nederland B.V.

> Aluminiumstraat 1 P.O. Box 3381 4800 DJ Breda The Netherlands

4. If applicable, name and address of

> manufacturer's representative : N.A.

5. Characteristics of the LPD (dimensions

> and its links) : See documentation

6. Test conducted on : a rigid bench / on a vehicle / on a representative

part of the vehicle (1)

7. Position on the LPD of the points of

> application of the test forces : 1. Direct on the console at max. height

2. In the middle of the LPD with max. distance

See drawing H-1-1a

8. Vehicle category on which the LPD

> may be installed : N2, N3, O3 and O4

P.O. Box 777 2700 AT Zoetermeer The Netherlands

Tel. + 31 (0)79 345 81 43 Fax + 31 (0)79 345 80 43

www.rdw.nl

Vehicle Approval and Information

Approval number: E4-73R-01 0078 Extension number: 00

9. Device submitted for approval on : 16 January 2013

10. Technical service responsible for

conducting approval tests : RDW

P.O. Box 777

2700 AT Zoetermeer The Netherlands

11. Date of report issued by that service : 29 January 2013

12. Number of report issued by that service: RDW-73R-0005011

13. Approval : Granted / extended / refused / withdrawn (1)

Documentation 13 pages

14. Position of approval mark on the LPD : See documentation

15. Place : Zoetermeeer

16. Date : 15 February 2013

17. Signature :

G.H. Luttikholt

18. The following documents, bearing the approval number shown above, are available upon request

_

⁽¹⁾ Strike out what does not apply.

INFORMATION DOCUMENT No.: E4-73R-01 0078 Ext. 00

Uniform provision concerning the approval of the lateral protection device (LPD) according Part II of the regulation No. 73.01

If the systems, components or separate technical units have electronic controls, information concerning their performance shall be supplied.

0. GENERAL

0.1. Make (trade name of manufacturer) : ALMET

0.2. Type and general commercial description(s) : FL25210

0.3. Approval mark : (E₄) 73R-01 0078

0.3.1. Location of that marking : Sticker on the main profile

0.4. Category of vehicle (c) : N2, N3, O3 and O4

0.5. Name and address of manufacturer : Almet Nederland B.V.

Aluminiumstraat 1 P.O. Box 3381 4800 DJ Breda The Netherlands

0.8. Address(es) of assembly plant(s) : See 0.5

1. GENERAL CONSTRUCTION CHARATERISTICS OF THE VEHICLE

Photographs and/or drawings of the

representative LPD : FL25210 and H-1-1a

Materials used for the LPD : See documentation

2. DIMENSIONS and materials (e) (in kg and mm) (refer to drawing where applicable)

High of the LPD : 110 mm

Range of linkage dimensions

Forward free length : 1050 mm

Free length between the links : 4200 mm

The rearmost free length : 400 mm

Max. length of the links : 735 mm



^(*) The point numbers and footnotes used in this information document correspond to those set out in Annex I to Directive 70/156/EEC. Points not relevant for the purpose of this Directive are omitted.

L89297-89297-Vehicle-V00

INFORMATION DOCUMENT No.: E4-73R-01 0078 Ext. 00

3 BODYWORK :

Type of bodywork (*) : Various

9.2. Material used and method of construction (*) : See drawing FL25210

9.3. Min. and Max. dimensions for the installation

of the device(s) : According drawing H-1-1

Date: 15 February 2013 File no.: FL25210

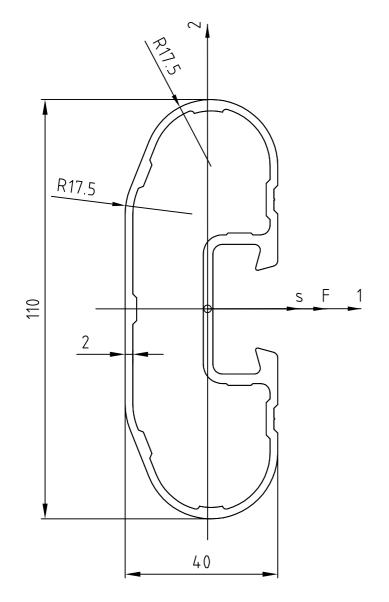


^(*) The point numbers and footnotes used in this information document correspond to those set out in Annex I to Directive 70/156/EEC. Points not relevant for the purpose of this Directive are omitted.

1-89297-89297-Vehicle-V00

Konstruktie Beschermdelen – SECURAL – 3

Langsdragerprofiel 110 * 40 mm.



FL25210	
₁ [mm ⁴]	736230
₂ [mm ⁴]	146831.9
Sc [mm]	21.61
St [mm]	18.417
A [mm^2]	721.1816

Materiaal:

Gewicht : 1.96 kg/m

Voorraad

Code lengte in mm.

414413 6800



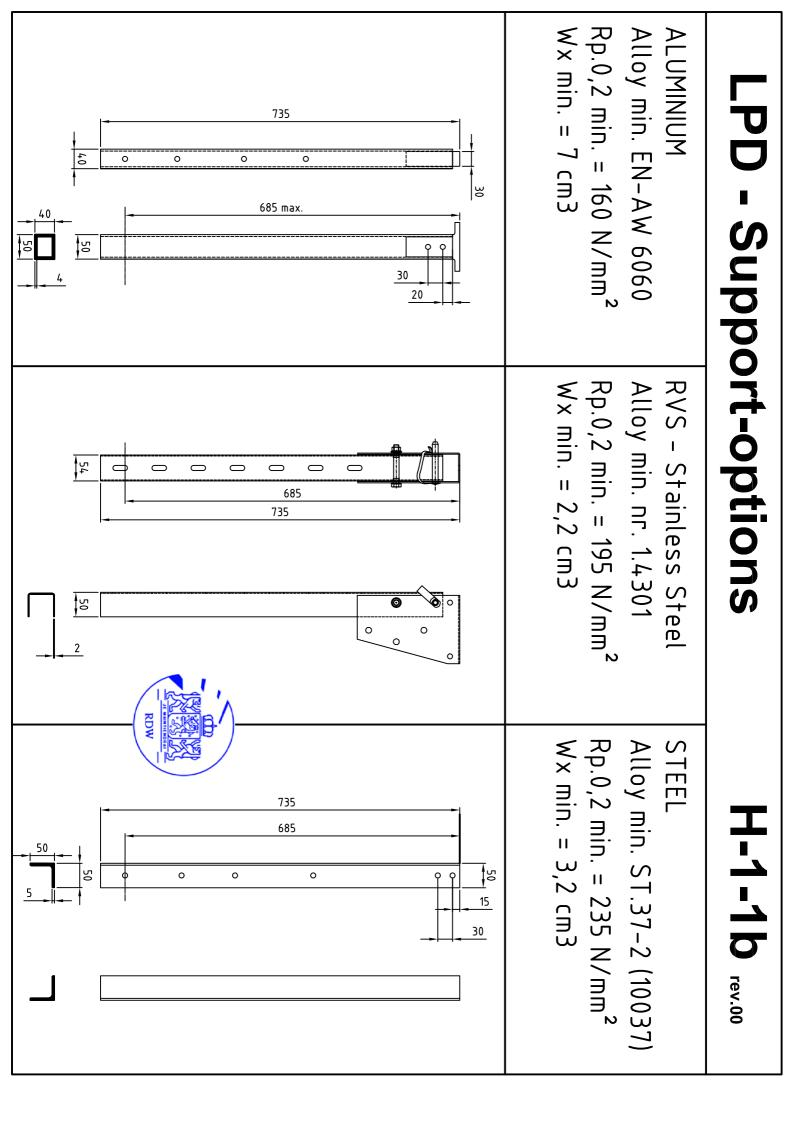
FL 25210

ALMET Nederland B.V.



076-5425200 076-5418028

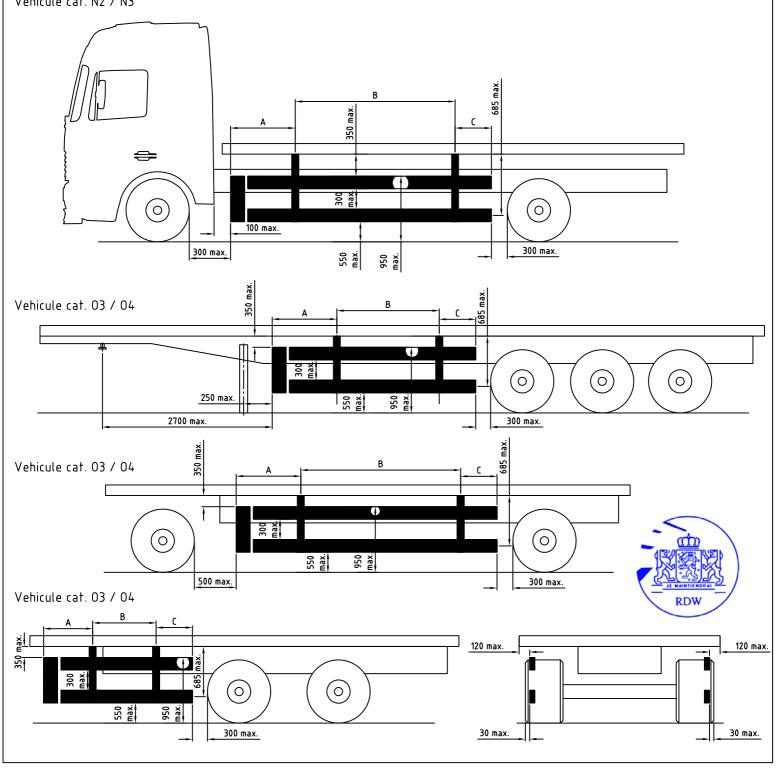


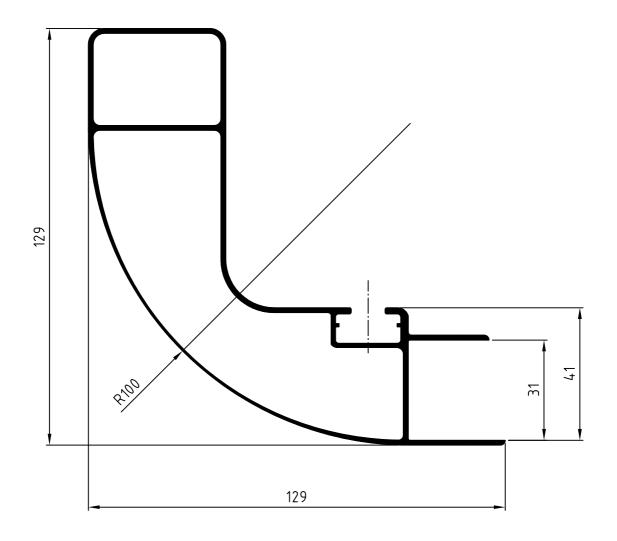


Lateral protection devices (LPD) UN/ECE R73 H-1-1a

		Dim. A	Dim. B	Dim. C
Certificate nr.		mm.	mm.	mm.
	Horizontal main profile	max.	max.	max.
E4-73R-010078	FL 25210	1050	4200	400
E4-73R-010077	FL 26021	875	3500	350
E4-73R-010076	AL12390	825	3300	350
E4-73R-010075	FL27585 / DC08477	750	3000	300

Vehicule cat. N2 / N3







Boven- en onderzijde rubber afdekkap AL12401 met R 2.5 mm.

Deze tekening is en blijft eigendom van Almet Nederland B.V. en mag zonder haar
schriftelijke toestemming niet worden vermenigvuldigd of gekopieerd noch aan
derden ter inzage worden gegeven. Almet Nederland B.V. is niet verantwoordelijk
voor eventuele verbeteringen en of veranderingen.

Benaming:

Voorhoek-profiel R100mm Aluminium Leg. EN-AW 6060 T6

service centers

s.a. Almet Belgium n.v. (02) 332 29 00 FAX (02) 332 00 28

Getekend Rien Schrauwen Schaal 1:1

13-02-2013

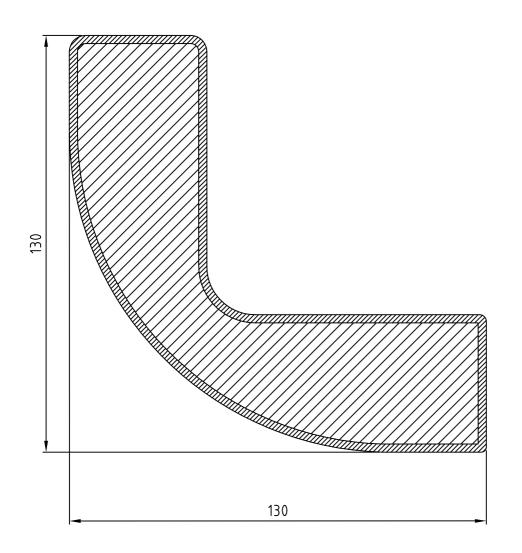
Tek.nr.

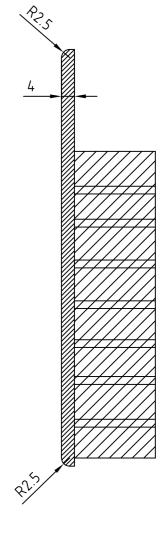
Datum

Wijziging

AL12400

Almet Nederland B.V. 076-5425200 076-5418028







Deze tekening is en blijft eigendom van Almet Nederland B.V. en mag zonder haar
schriftelijke toestemming niet worden vermenigvuldigd of gekopieerd noch aan
derden ter inzage worden gegeven. Almet Nederland B.V. is niet verantwoordelijk
voor eventuele verbeteringen en of veranderingen.

Benaming:

Afdekkap rubber tbv. Voorhoek—profiel R100mm AL12400

13-02-2013 Datum Getekend Rien Schrauwen Schaal 1:1

Tek.nr.

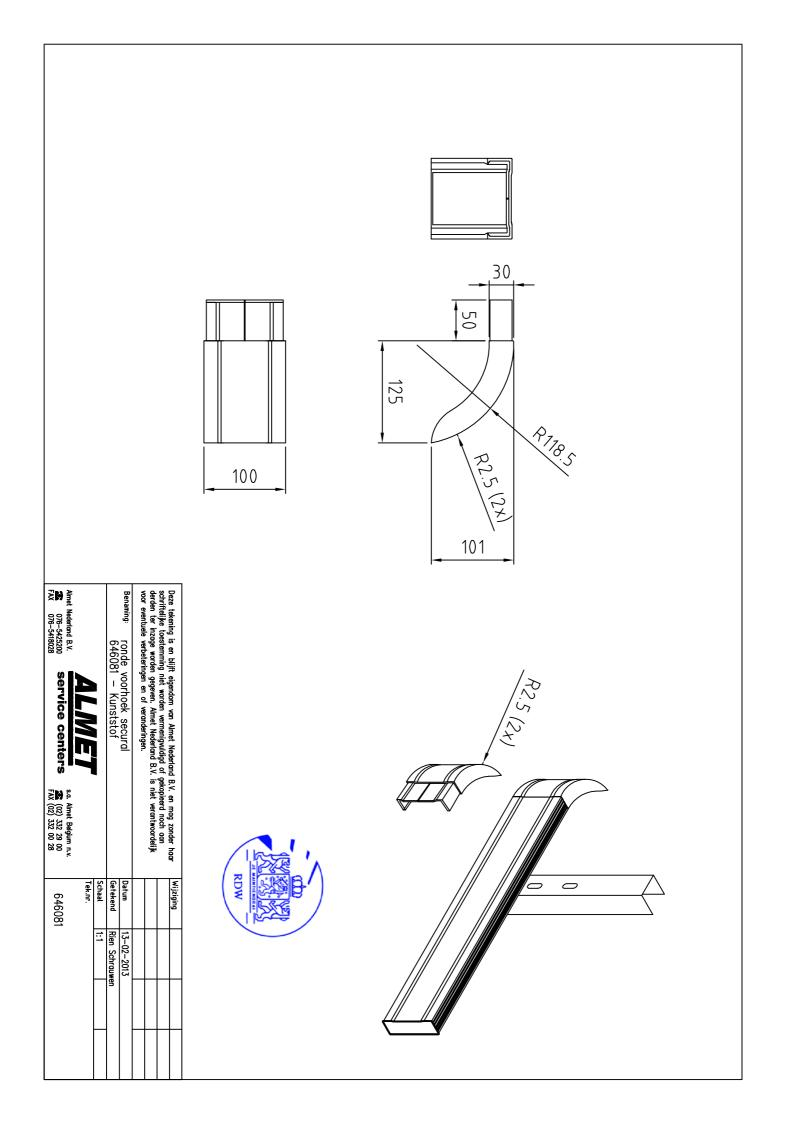
Wijziging

Almet Nederland B.V. FAX 076-5425200 076-5418028



s.a. Almet Belgium n.v. (02) 332 29 00 FAX (02) 332 00 28

AL12401



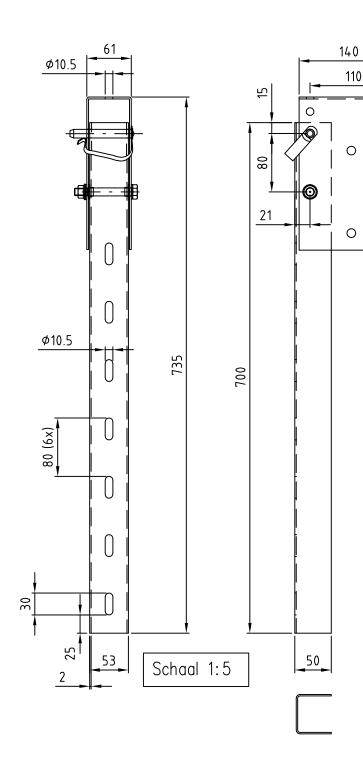
Toebehorenblad 09-01-2013

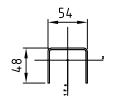
0

0

210

Konstruktie Beschermdelen SECURAL





an856	
₁ [mm^4]	145779.2
₂ [mm ⁴]	69913.7
Sc [mm]	16.506
St [mm]	31.5
A [mm^2]	285.1327

Materiaal : min. RVS 304 (1.4301)

Gewicht : 3,4 KG/STUK

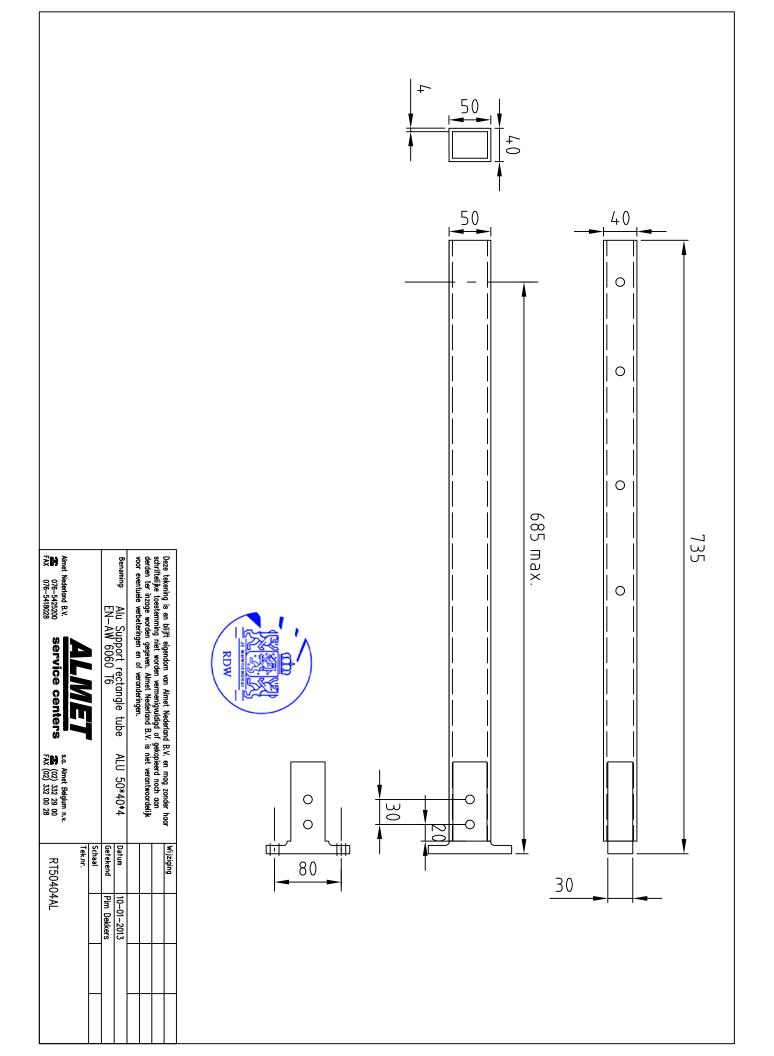
Code 646086

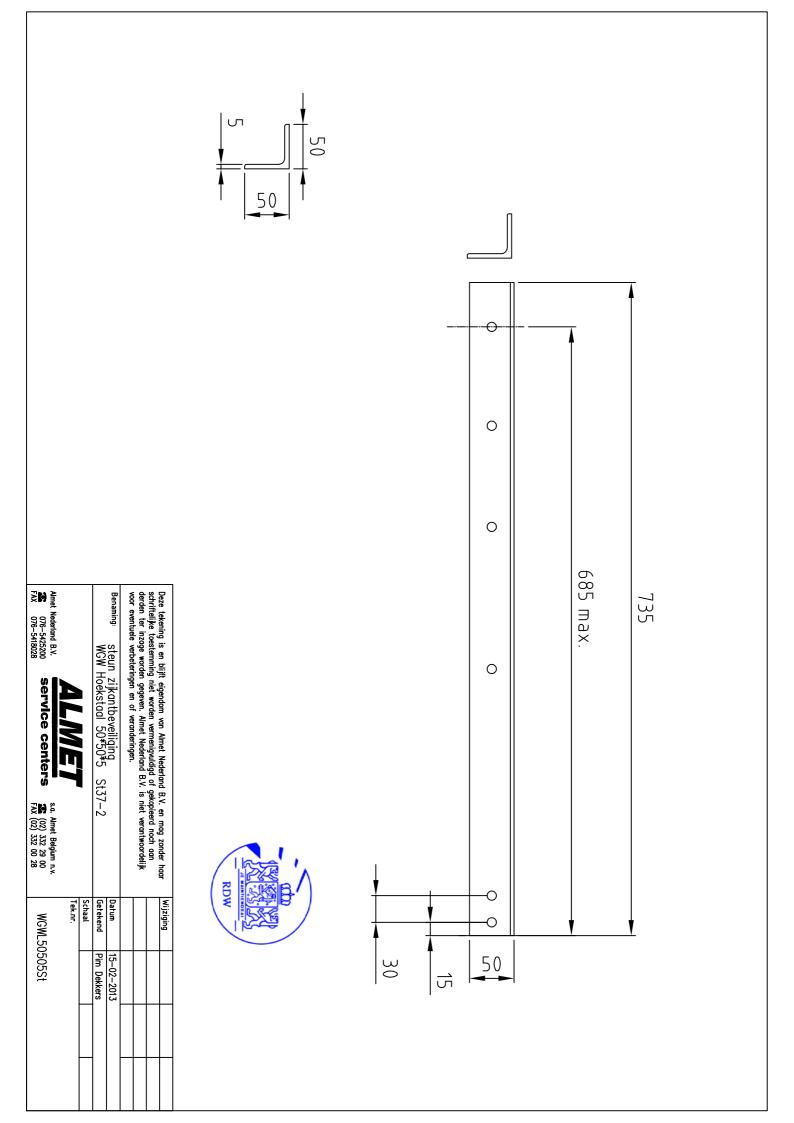


dikte tolerantie +/-0.25 mm maattolerantie +/- 3 mm.



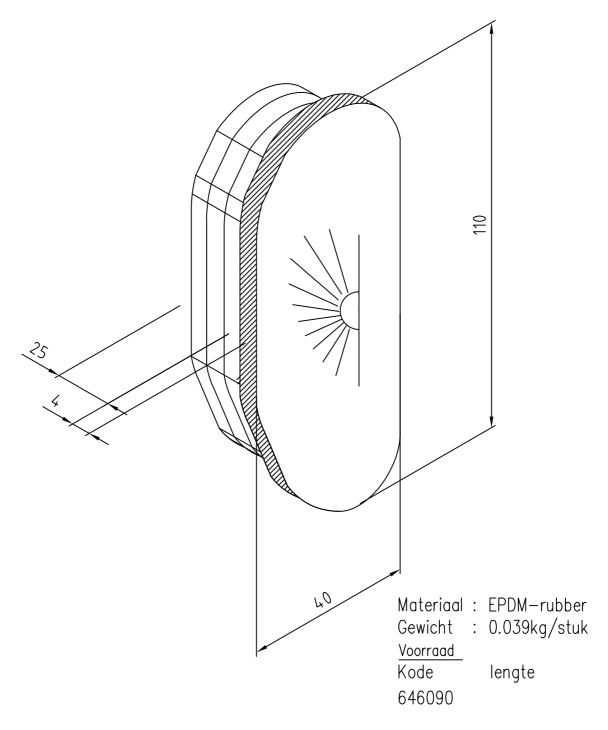






18-07-1996

Eindkap





Montage op profiel FL 24176 / FL 25210 / DC 07463

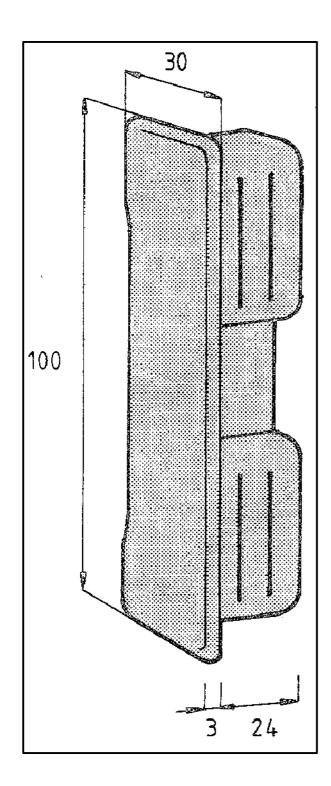
(02

(02) 332 29 00

FAX (02) 332 00 28 Belgie • 076 5425200 FAX 076 5418028 Nederland TA2-2 <u>Toebehorenblad</u>

15-02-2013

Konstruktie Eindklap



Materiaal : EPDM—rubber Gewicht : 0,03 kg/st.

Voorraad Code

646082









