



### THE NETHERLANDS (NEDERLAND)





## **COMMUNICATION**

## Concerning (1):

- approval granted
- approval extended
- Approval refused
- approval withdrawn
- production definitely discontinued

of a type of: lateral protection device (LPD) pursuant to Part II of Regulation number 73.01

**Approval number: E4-73R-01 0075** Extension number: 00

Trade name or mark of LPD 1. : ALMET

**RDW** 

2. Type of LPD : FL27585 and DC08477

3. Name and address of manufacturer : ALMET Nederland B.V.

> Aluminiumstraat 1 P.O. Box 3381 4800 DJ Breda The Netherlands

4. If applicable, name and address of

> manufacturer's representative : N.A.

5. Characteristics of the LPD (dimensions

> and its links) : See documentation

6. Test conducted on : a rigid bench / on a vehicle / on a representative

part of the vehicle (1)

7. Position on the LPD of the points of

> application of the test forces : 1. Direct on the console at max. height

2. In the middle of the LPD with max. distance

See drawing H-1-1a

8. Vehicle category on which the LPD

> may be installed : N2, N3, O3 and O4

P.O. Box 777 2700 AT Zoetermeer The Netherlands

Tel. + 31 (0)79 345 81 43 Fax + 31 (0)79 345 80 43

www.rdw.nl

Vehicle Approval and Information

Approval number: E4-73R-01 0075 Extension number: 00

9. Device submitted for approval on : 16 January 2013

10. Technical service responsible for

conducting approval tests : RDW

P.O. Box 777

2700 AT Zoetermeer The Netherlands

11. Date of report issued by that service : 29 January 2013

12. Number of report issued by that service: RDW-73R-0005011

13. Approval : Granted / extended / refused / withdrawn (1)

Documentation 14 pages

14. Position of approval mark on the LPD : See documentation

15. Place : Zoetermeeer

16. Date : 15 February 2013

17. Signature :

G.H. Luttikholt

18. The following documents, bearing the approval number shown above, are available upon request

\_

<sup>(1)</sup> Strike out what does not apply.

#### INFORMATION DOCUMENT No.: E4-73R-01 0075 Ext. 00

Uniform provision concerning the approval of the lateral protection device (LPD) according Part II of the regulation No. 73.01

If the systems, components or separate technical units have electronic controls, information concerning their performance shall be supplied.

0. GENERAL

0.1. Make (trade name of manufacturer) : ALMET

0.2. Type and general commercial description(s)

: FL27858 and DC08477

0.3. Approval mark : (E4) 73R-01 0075

0.3.1. Location of that marking : Sticker on the main profile

0.4. Category of vehicle (c) : N2, N3, O3 and O4

0.5. Name and address of manufacturer : Almet Nederland B.V.

Aluminiumstraat 1 P.O. Box 3381 4800 DJ Breda The Netherlands

0.8. Address(es) of assembly plant(s) : See 0.5

1. GENERAL CONSTRUCTION CHARATERISTICS OF THE VEHICLE

Photographs and/or drawings of the

representative LPD : FL27858, DC08477 and H-1-1a

Materials used for the LPD : See documentation

2. DIMENSIONS and materials (e) (in kg and mm) (refer to drawing where applicable)

High of the LPD : 100 mm

Range of linkage dimensions

Forward free length : 750 mm

Free length between the links : 3000 mm

The rearmost free length : 300 mm

Max. length of the links : 735 mm



<sup>(\*)</sup> The point numbers and footnotes used in this information document correspond to those set out in Annex I to Directive 70/156/EEC. Points not relevant for the purpose of this Directive are omitted.

L89297-89297-Vehicle-V00

## INFORMATION DOCUMENT No.: E4-73R-01 0075 Ext. 00

3 BODYWORK :

Type of bodywork (\*) : Various

9.2. Material used and method of construction (\*) : See drawing FL27858 and DC08477

9.3. Min. and Max. dimensions for the installation

of the device(s) : According drawing H-1-1a

Date: 15 February 2013 File no.: FL27858 and DC08477

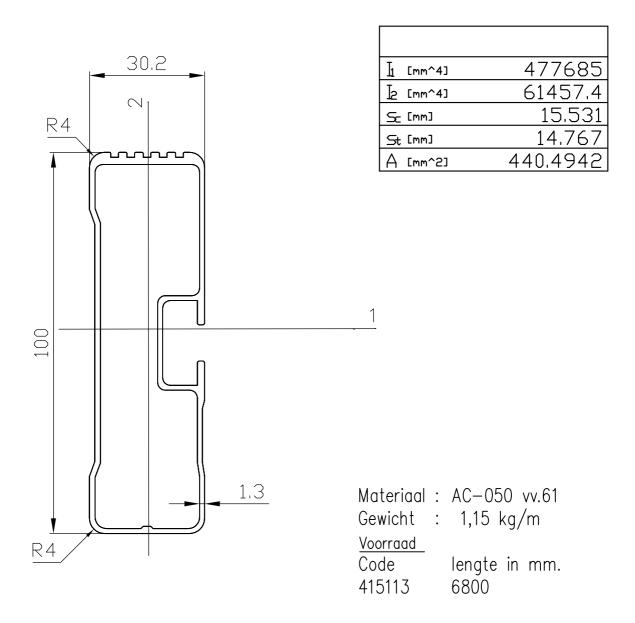


<sup>(\*)</sup> The point numbers and footnotes used in this information document correspond to those set out in Annex I to Directive 70/156/EEC. Points not relevant for the purpose of this Directive are omitted.

1-89297-89297-Vehicle-V00

<u>Profielblad</u> 26–11–2012

Konstruktie SECURAL III Zijkantbeveiliging





FL 27585

ALMET Nederland B.V.

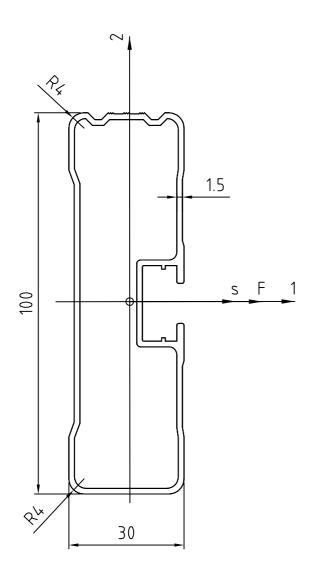


076-5425200 076-5418028



<u>Profielblad</u> 09-01-2013

Konstruktie SECURAL



DC08477	
<sub>1</sub> [mm <sup>4</sup> ]	448046
<sub>2</sub> [mm <sup>4</sup> ]	62346.5
Sc [mm]	15.995
St [mm]	14.244
A [mm^2]	438.0954

Materiaal : EN-AW 6060 Gewicht : 1,15 kg/m

Code lengte in mm. 1100160 6800



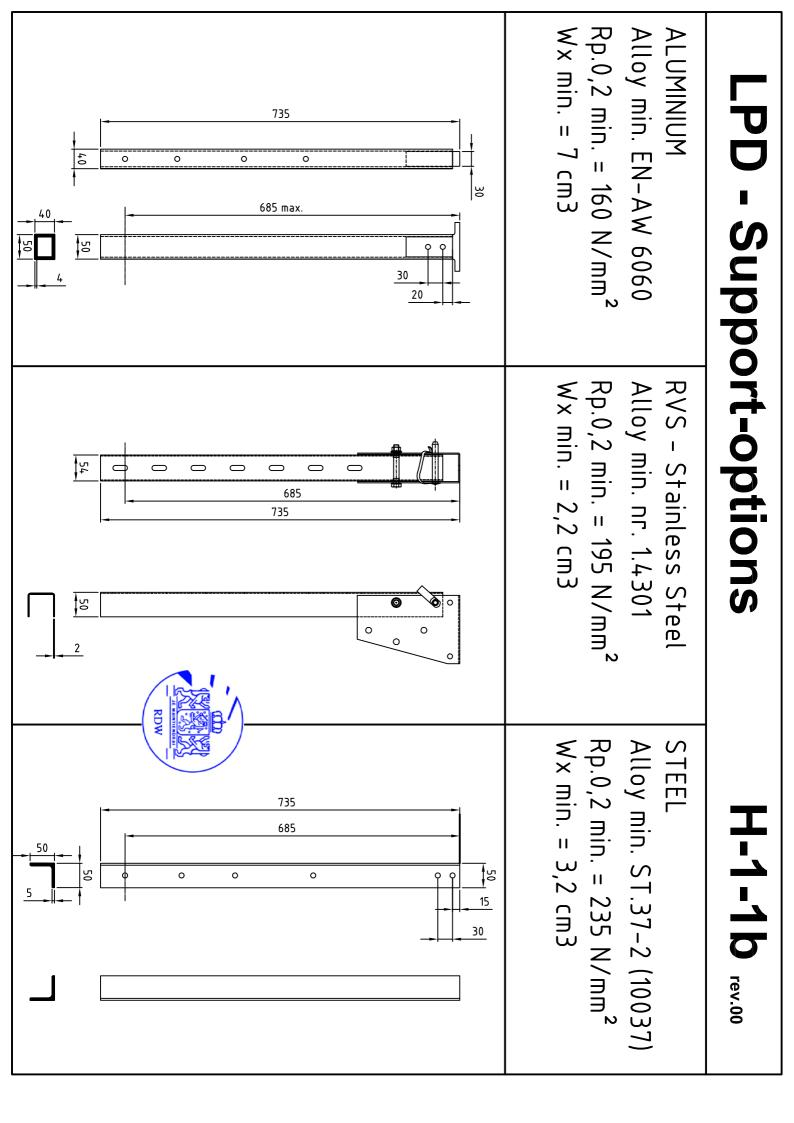
008477





076-5425200 076-5418028

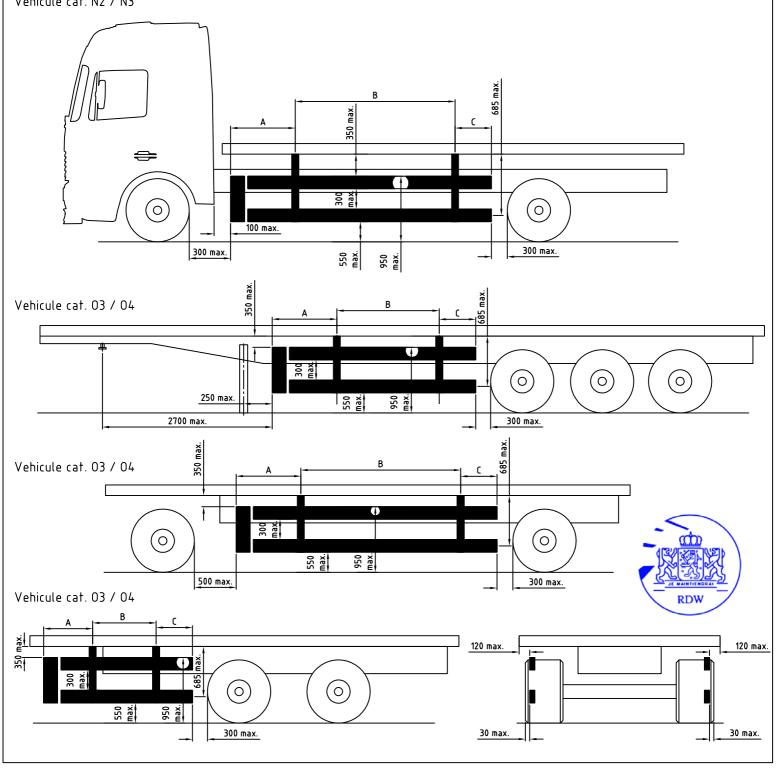


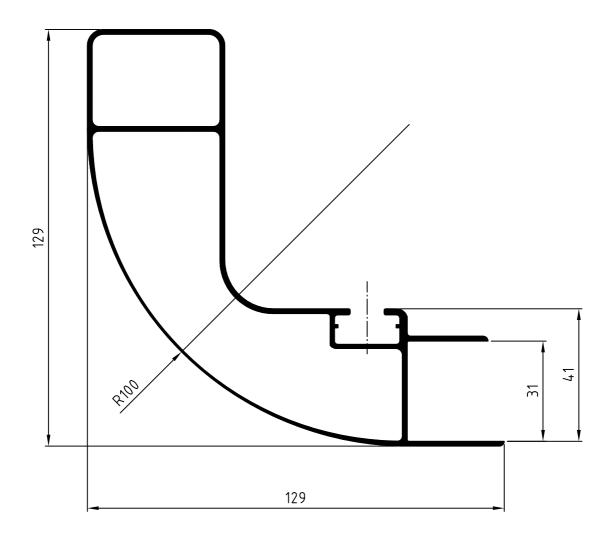


# Lateral protection devices (LPD) UN/ECE R73 H-1-1a

		Dim. A	Dim. B	Dim. C
Certificate nr.		mm.	mm.	mm.
	Horizontal main profile	max.	max.	max.
E4-73R-010078	FL 25210	1050	4200	400
E4-73R-010077	FL 26021	875	3500	350
E4-73R-010076	AL12390	825	3300	350
E4-73R-010075	FL27585 / DC08477	750	3000	300

Vehicule cat. N2 / N3







Boven- en onderzijde rubber afdekkap AL12401 met R 2.5 mm.

Deze tekening is en blijft eigendom van Almet Nederland B.V. en mag zonder haar schriftelijke toestemming niet worden vermenigvuldigd of gekopieerd noch aan derden ter inzage worden gegeven. Almet Nederland B.V. is niet verantwoordelijk voor eventuele verbeteringen en of veranderingen.

Benaming: Voorhoek-profiel R100mm Aluminium Leg. EN-AW 6060 T6

s.a. Almet Belgium n.v.

Schaal Tek.nr.

Datum

Getekend

Wijziging

(02) 332 29 00 FAX (02) 332 00 28

AL12400

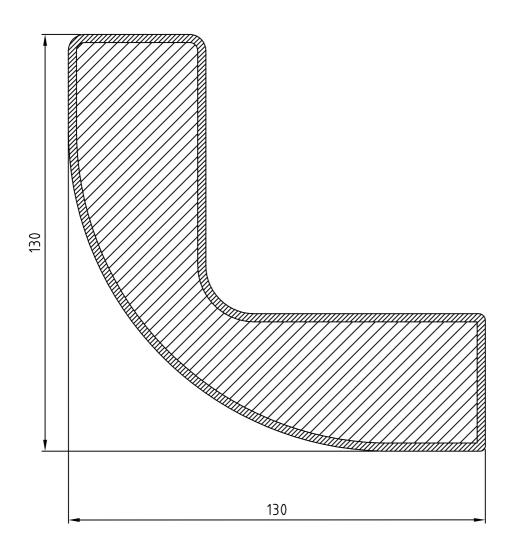
13-02-2013

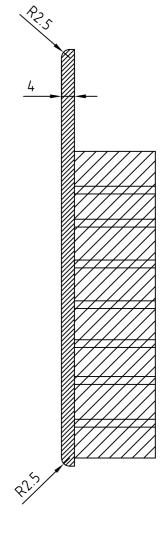
Rien Schrauwen

Almet Nederland B.V. 076-5425200

076-5418028

service centers







Deze tekening is en blijft eigendom van Almet Nederland B.V. en mag zonder haar schriftelijke toestemming niet worden vermenigvuldigd of gekopieerd noch aan derden ter inzage worden gegeven. Almet Nederland B.V. is niet verantwoordelijk voor eventuele verbeteringen en of veranderingen.

Benaming:

Afdekkap rubber

tbv. Voorhoek-profiel R100mm AL12400

service centers

s.a. Almet Belgium n.v.

(02) 332 29 00 FAX (02) 332 00 28

Schaal 1:1 Tek.nr.

13-02-2013

Rien Schrauwen

Wijziging

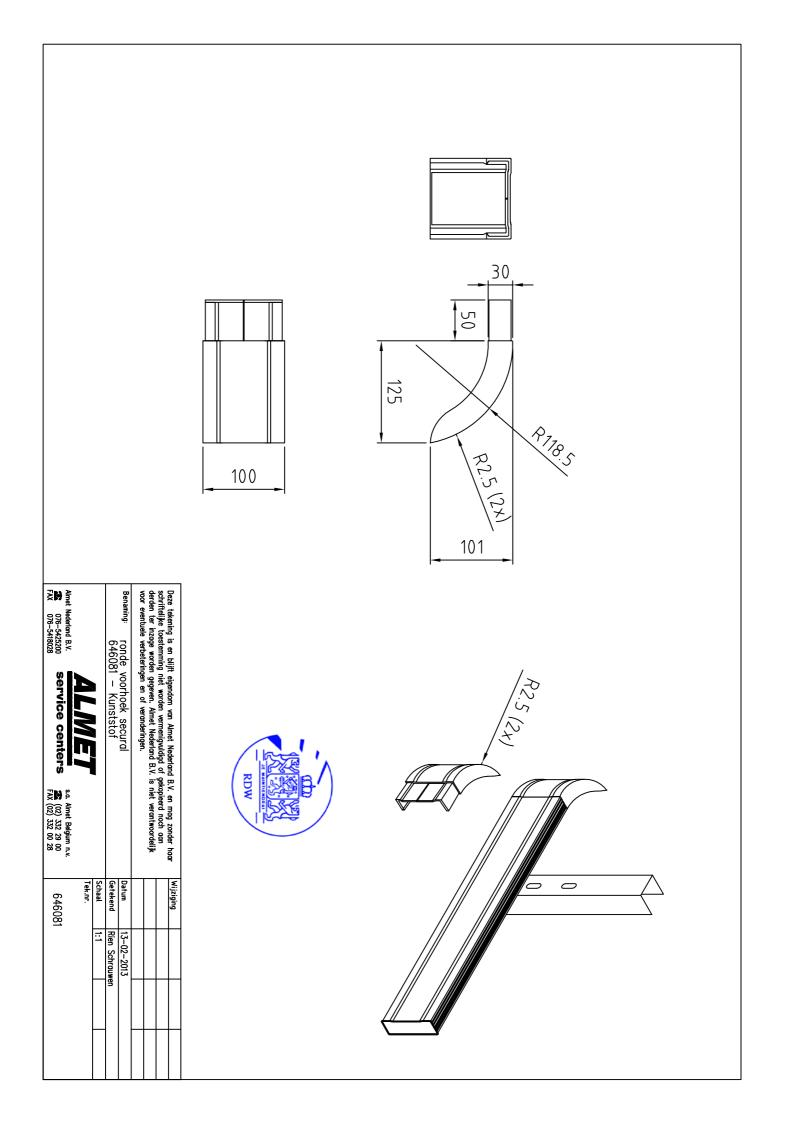
Datum

Getekend

AL12401

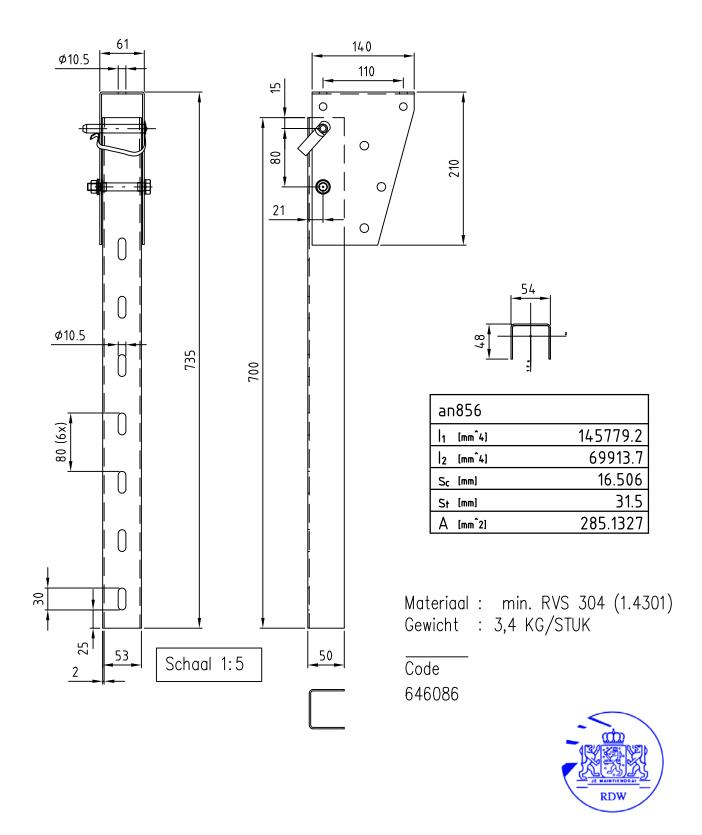
Almet Nederland B.V.

076-5425200 076-5418028 **E**AX



<u>Toebehorenblad</u> 09-01-2013

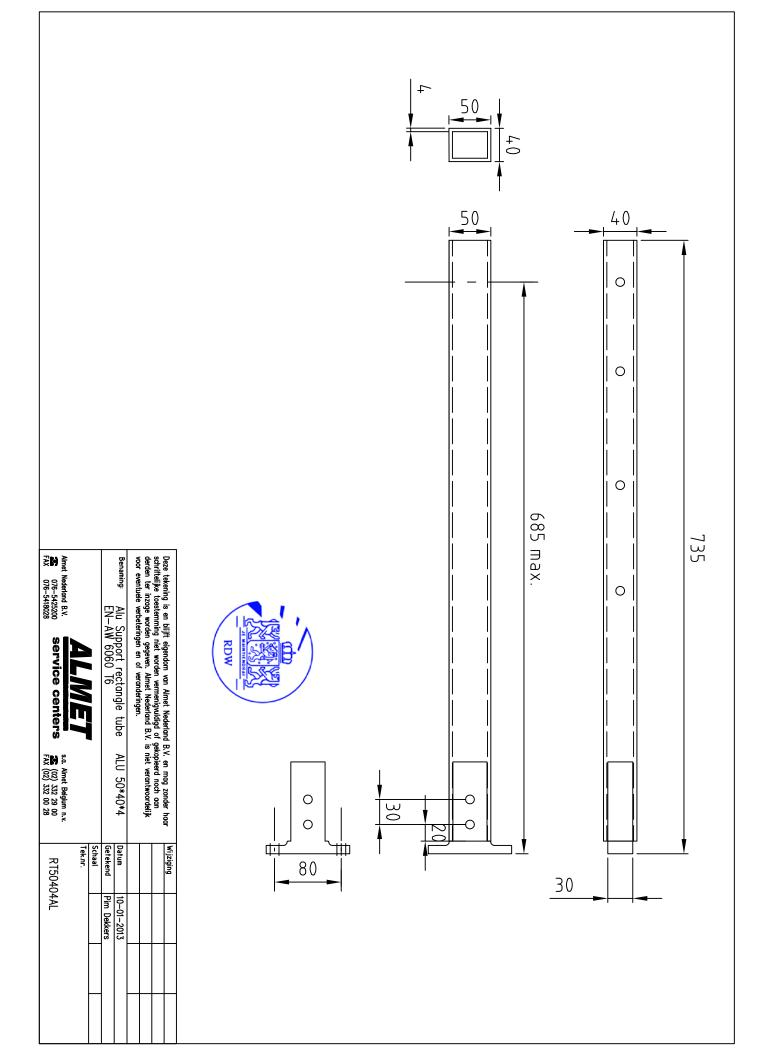
Konstruktie Beschermdelen SECURAL

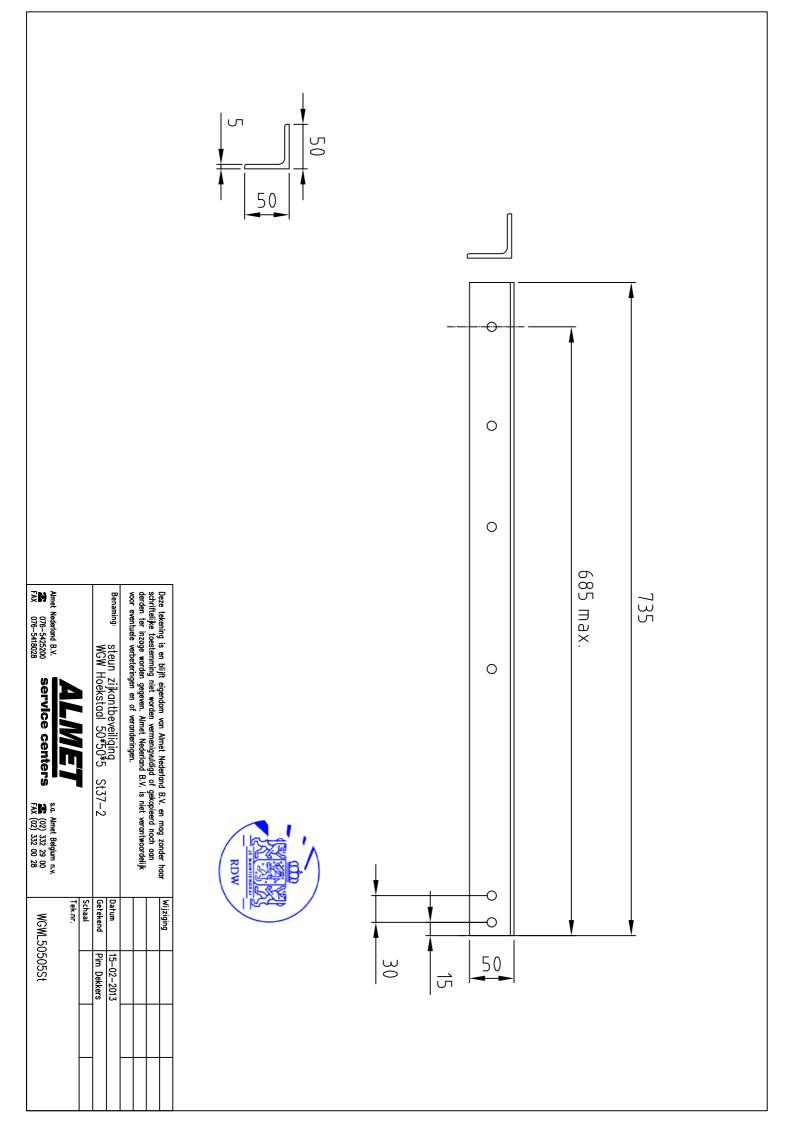


dikte tolerantie +/-0.25 mm maattolerantie +/- 3 mm.





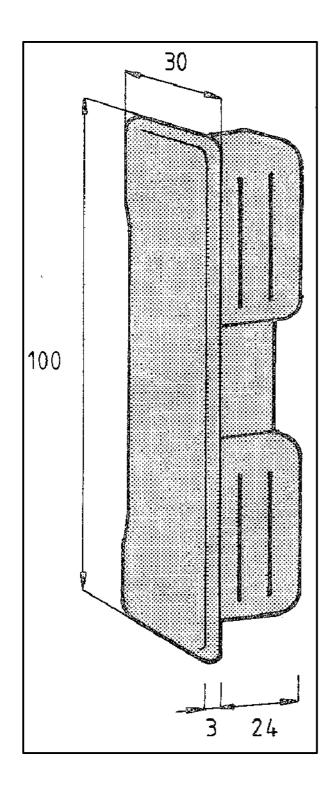




<u>Toebehorenblad</u>

15-02-2013

Konstruktie Eindklap



Materiaal : EPDM—rubber Gewicht : 0,03 kg/st.

Voorraad Code





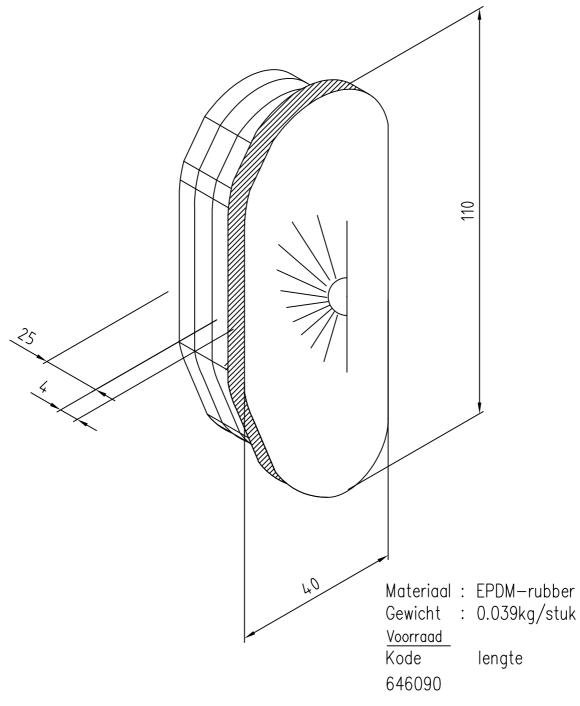








Eindkap





Montage op profiel FL 24176 / FL 25210 / DC 07463

(02) 332 29 00

FAX (02) 332 00 28 Belgie FAX 076 5425200 FAX 076 5418028 Nederland TA2-2